DATASHEET



airMAX® 2x2 PtP Bridge Dish Antenna

Models: RD-2G24, RD-3G26, RD-5G30, RD-5G30-LW, RD-5G34

Powerful Performance for Long-Range Links

Robust Design and Construction for Outdoor Use

Seamless Integration with Rocket Radios



Overview

Pair a RocketDish™ antenna with a Rocket™ basestation to create the endpoint of a high-performance, Point-to-Point (PtP) bridge or network backhaul (Rocket sold separately).

The RocketDish is available in the following frequency models:

- 2.4 GHz
- 3 GHz
- 5 GHz

Powerful Performance

The RocketDish antenna delivers 2x2, dual-polarity performance. On the right is one example of how the RocketDish with Rocket can be deployed in a backhaul link to deliver bandwidth from an ISP network out to a neighborhood tower. From there, an airMAX® Sector with Rocket delivers bandwidth to the ISP's customers.

Carrier-Class Construction

Incorporating a dish reflector design for excellent beam directivity, the RocketDish antennas feature robust mechanical design using industrial-strength hardware for outdoor application use.

Plug and Play Integration

RocketDish antennas and Rocket basestations have been designed to seamlessly work together. Every RocketDish has a built-in Rocket mount, so installation requires no special tools.

Snap the Rocket securely into place and mount the antenna; you then have the optimal combination of RocketDish and Rocket for your PtP application.

Application Example RocketDish with Rocket Point-to-Point (PtP) Backhaul Link Internet RocketDish Network Backbone with Rocket airMAX Sector with Rocket Point-to-MultiPoint (PtMP) airMAX Links Residence Corporate Building Internet Cafe Small Business Outdoor Hotspot



Mounting a Rocket on the RD-5G30-LW


Hardware Overview

Innovative Mechanical Design

- Secure pole-mounting The hardware is designed to securely mount and maintain the position of the dish during harsh outdoor conditions.
- Convenient installation The bubble level allows for easy alignment.
- Precision elevation adjustment of the RD-5G30-LW
 Use this new feature to quickly fine-tune and adjust the elevation.

Weatherproof Design

- Protective shroud The shroud* protects the cables and connectors from nature's elements.
- Mounting hardware of the RD-5G30-LW Made of galvanized steel that is powder-coated for superior corrosion resistance.
- Fasteners of the RD-5G30-LW GEOMET-coated for improved corrosion resistance when compared with zinc-plated fasteners.



Back View of the Fully Assembled RD-5G30-LW

2.4 GHz Model



Model	Frequency	Gain	Radome*	
RD-2G24	2 GHz	24 dBi	RAD-2RD	

The 2.4 GHz frequency band is free to use, worldwide; however, it is extremely crowded due to interference from other wireless devices. Also, there are only three non-overlapping, 20 MHz channels available for use.

3 GHz Model



Model	Frequency	Gain	Radome*	
RD-3G26	3 GHz	18 dBi	RAD-2RD	

The 3 or 3.65 GHz frequency band is noise-free in most areas; however, its use requires a license. There may be additional restrictions on its use depending on local country regulations.

5 GHz Models



Model	Frequency	Gain	Radome*	
RD-5G30	5 GHz	30 dBi	RAD-2RD	

The 5 GHz frequency band is free to use, worldwide, offers plentiful spectrum, and works well for long-distance links. However, 5 GHz signals have more difficulty passing through obstacles than lower-frequency signals.



Model	Model Frequency		Radome*	
RD-5G30-LW	5 GHz	30 dBi	ISO-BEAM-620	

The RD-5G30-LW features the same gain as the RD-5G30 and adds the following advantages:

- Lightweight yet robust components lessen the load.
- The extended depth of the dish reflector rejects noise interference in co-location deployments.
- The design of the mounting bracket allows for ease of installation on a pole or tower.



Model	Frequency	Gain	Radome*
RD-5G34	5 GHz	34 dBi	RAD-3RD

The RD-5G34 offers 34 dBi of gain in a 1050-mm diameter size.

RocketDish® Radome

Models: RAD-2RD, RAD-3RD



Model	RD-2G24	RD-3G26	RD-5G30	RD-5G30-LW	RD-5G34
RAD-2RD	✓	✓	✓		
RAD-3RD					✓

A protective radome is available as an optional accessory for the RD-2G24, RD-3G26, RD-5G30, and RD-5G34. The RAD-2RD or RAD-3RD provides the following advantages:

- · Reduces wind load
- Protects antenna surfaces from nature's harshest elements
- · Conceals antenna feed equipment from public view

airFiber X Conversion Kit

Model: AF-5G-OMT-S45



Model	RD-2G24	RD-3G26	RD-5G30	RD-5G30-LW	RD-5G34
AF-5G-OMT-S45			✓		✓

The 5 GHz RocketDish to airFiber® Antenna Conversion Kit converts the RocketDish RD-5G30 or RD-5G34 antenna for use with the airFiber AF-5X radio.

RocketDish[™]LW Accessories

IsoBeam

Model: ISO-BEAM-620



The IsoBeam[™] is an isolator radome that is available as an optional accessory for the RD-5G30-LW. Its innovative RF-choke perimeter delivers breakthrough isolation performance in co-location deployments, and the integrated radome provides additional advantages:

- · Reduces wind load
- Protects antenna surfaces from nature's harshest elements
- · Conceals antenna feed equipment from public view

The IsoBeam is also compatible with other dish antennas:

- PowerBeam[™] PBE-5AC-620
- PowerBeam PBE-M5-620

Precision Alignment Kit

Model: PAK-620



The Precision Alignment Kit is available as an optional accessory for the RD-5G30-LW. It features 15° of azimuth adjustment and 15° of elevation adjustment to enable extremely accurate aiming for optimal PtP link performance.

The Precision Alignment Kit is also compatible with other dish antennas:

- airFiber® AF-5G30-S45
- PowerBeam PBE-5AC-620
- PowerBeam PBE-M5-620

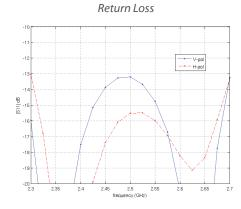
Specifications

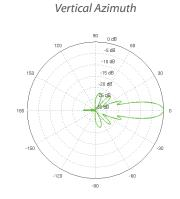
Antenna Characteristics						
Model	RD-2G24	RD-3G26	RD-5G30	RD-5G30-LW	RD-5G34	
Dimensions*	650 x 650 x 295 mm (25.6 x 25.6 x 11.61")	650 x 650 x 300 mm (25.6 x 25.6 x 11.81")	650 x 650 x 304 mm (25.6 x 25.6 x 11.97")	650 x 650 x 386 mm (25.6 x 25.6 x 15.2")	1050 x 1050 x 421 mm (41.34 x 41.34 x 16.57")	
Weight**	9.8 kg (21.61 lb)	9.8 kg (21.61 lb)	9.8 kg (21.61 lb)	7.4 kg (16.31 lb)	13.5 kg (29.76 lb)	
Frequency Range	2.3 - 2.7 GHz	3.3 - 3.8 GHz	5.1 - 5.8 GHz	5.1 - 5.9 GHz	5.1 - 5.8 GHz	
Gain	24 dBi	26 dBi	30 dBi	30 dBi	34 dBi	
HPOL Beamwidth	3.8° (RX Dish) 6.6° (TX Dish)	7° (6 dB)	5° (3 dB)	5.8° (3 dB)	3° (3 dB)	
VPOL Beamwidth	3.8° (RX Dish) 6.6° (TX Dish)	7° (6 dB)	5° (6 dB)	5.8° (3 dB)	3° (6 dB)	
F/B Ratio	50 dB (RX Dish) 65 dB (TX Dish)	33 dB	34 dB	30 dB	42 dB	
Max. VSWR	1.6:1	1.4:1	1.4:1	1.6:1	1.4:1	
Wind Loading	787 N @ 200 km/h (177 lbf @125 mph) 790 N @ 200 km/h (178 lbf @ 125 mph) 1,779 N @ 200 km/h (400 lbf @ 125 mph)					
Wind Survivability	200 km/h (125 mph)					
Polarization	Dual-Linear Dual-Linear					
Cross-pol Isolation	35 dB Min.					
ETSI Specification	EN 302 326 DN2					
Mounting	Universal Pole Mount, Rocket Bracket, and Weatherproof RF Connectors Included					

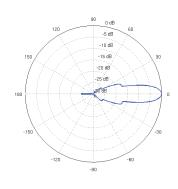
^{*} Dimensions exclude pole mount and Rocket (Rocket sold separately)

^{**} Weight includes pole mount and excludes Rocket (Rocket sold separately)

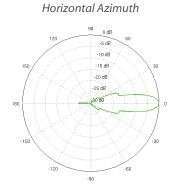
RD-2G-24 Antenna Information

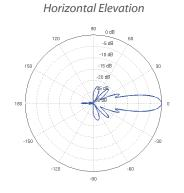




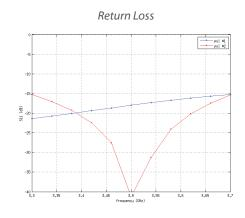


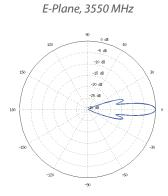
Vertical Elevation

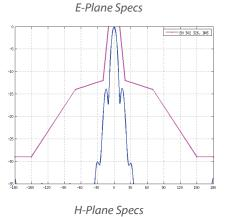


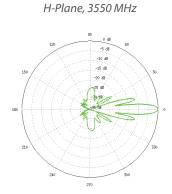


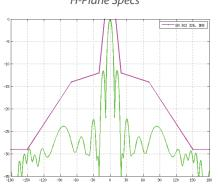
RD-3G26 Antenna Information





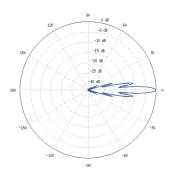




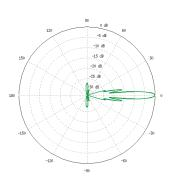


RD-5G30 Antenna Information

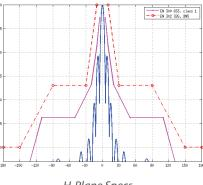
E-Plane, 5500 MHz



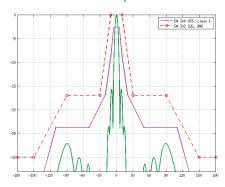
H-Plane, 5500 MHz



E-Plane Specs

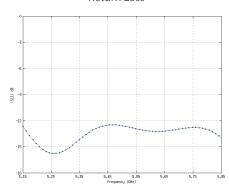


H-Plane Specs

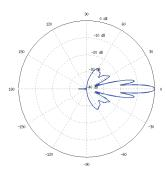


RD-5G30-LW Antenna Information

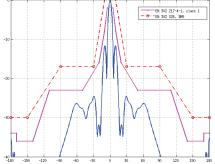
Return Loss



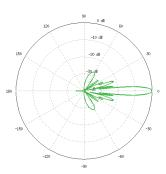
E-Plane, 5500 MHz



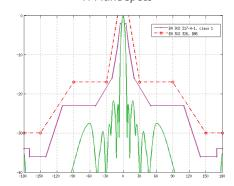
E-Plane Specs



H-Plane, 5500 MHz

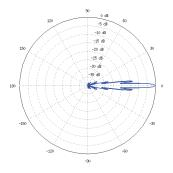


H-Plane Specs

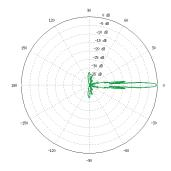


RD-5G34 Antenna Information

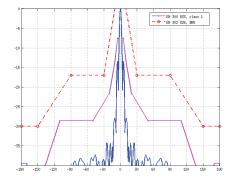
E-Plane, 5500 MHz



H-Plane, 5500 MHz



E-Plane Specs



H-Plane Specs

